

# TYPE-B BATTERY DISCHARGE INDICATOR (CAN BUS)

## **QUICK START GUIDE**

#### **BATTERY MODELS**

#### AES LIFEPO<sub>4</sub> INDUSTRIAL BATTERIES:

- 12-48-6650
- 12-36-6700
- 14-24-2800
- 14-36-3000
- 14-48-3000

#### AES PROFESSIONAL BATTERIES:

DLP-GC2-12V DLP-GC2-24V DLP-GC2-36V DLP-GC2-48V

1.0. Introduction	3
1.1 Compatible Batteries	3
2.0 Installation Options and Required Materials	3
3.0 LED Indicators	4
3.1 Normal Operation	4
3.2 Charging Operation	4
3.3 Battery Protection Indication	4
3.4 No Battery Detected	4
4.0 Electrical Overview	5
5.0 Mechanical (mm)	5
6.0 Battery Pinout Assignments	6
6.0 Battery Pinout Assignments	6
6.0 Battery Pinout Assignments 6.1 Pinout Assignments for AES LiFePO <sub>4</sub> Industrial Batteries	6 <b>7</b>
<ul> <li>6.0 Battery Pinout Assignments</li> <li>6.1 Pinout Assignments for AES LiFePO<sub>4</sub> Industrial Batteries</li> <li>7.0 BDI TYPE-B Environmental Specifications</li> </ul>	6 7 8

## **1.0. INTRODUCTION**

The Type-B Battery Discharge Indicator (BDI) communicates with Discover Lithium batteries over CAN Bus using the LYNK Port on AES PROFESSIONAL or AEBus Port on AES LiFePO<sub>4</sub> Industrial batteries. The TYPE-B BDI displays warnings, charging status, and state-of-charge (SOC) using incremental LED SEGMENTS. The BDI device is plug and play, deriving both power and battery status directly from the LYNK Port or AEBus Port. The TYPE-B BDI will provide the aggregate SoC for up to 20 Discover Lithium Batteries. The Type-B BDI is rated IP 30, with an installed frontal rating of IP 65.

#### **1.1 Compatible Batteries**

AES LiFePO<sub>4</sub> Industrial Batteries: **12-48-6650, 12-36-6700, 14-24-2800, 14-36-3000, 14-48-3000** 

AES PROFESSIONAL Batteries: DLP-GC2-12V, DLP-GC2-24V, DLP-GC2-36V, DLP-GC2-48V

## 2.0 INSTALLATION OPTIONS AND REQUIRED MATERIALS

The Type-B Battery is available as a head unit (950-0034) and used with AES LiFePO<sub>4</sub> or AES PROFESSIONAL batteries. The installer must supply a cable of the appropriate length with a pinout and connector appropriate for either an AES LiFePO<sub>4</sub> Industrial battery or an AES PROFESSIONAL battery. Refer to section 6.0 Battery Pinout Assignments for details on connectors and pinouts.

A kit (950-0039) that includes both the TYPE-B head unit (950-0034) and an LYNK NETWORK BDI 1.8M cable (790-0079) is available from Discover for installation with AES PROFESSIONAL batteries.

## **3.0 LED INDICATORS**

### 3.1 Normal Operation

Only 1 LED will be on during regular operation.

Position	Activity			
LED 1	Flash - State of Charge 0% to 9 % Solid on - State of Charge range 10% to 19 %			
LED 2	Solid on - State of Charge range 20% to 29 %			
LED 3	Solid on - State of Charge range 30% to 39 %			
LED 4	Solid on - State of Charge range 40% to 49 %			
LED 5	Solid on - State of Charge range 50% to 59 %			
LED 6	Solid on - State of Charge range 60% to 69 %			
LED 7	Solid on - State of Charge range 70% to 79 %			
LED 8	Solid on - State of Charge range 80% to 89 %			
LED 9	Solid on - State of Charge range 90% to 94%			
LED 10	Solid on - State of Charge range 95% to 100%			

#### 3.2 Charging Operation

The active State of Charge LED will slowly flash

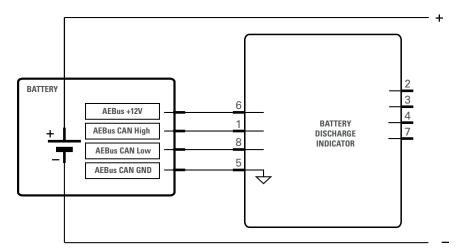
#### 3.3 Battery Protection Indication

When a connected battery has active protection (faults), LED 1 through LED 10 will all flash at the same time.

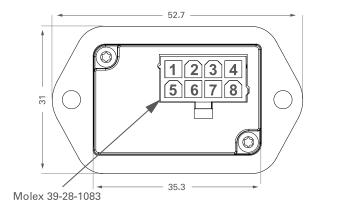
#### 3.4 No Battery Detected

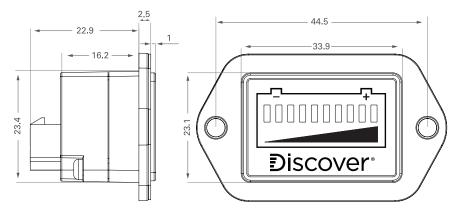
The LED interface will continuously cycle through all LEDs when the BDI-B is powered on, but no batteries are detected.

## **4.0 ELECTRICAL OVERVIEW**



## 5.0 MECHANICAL (mm)



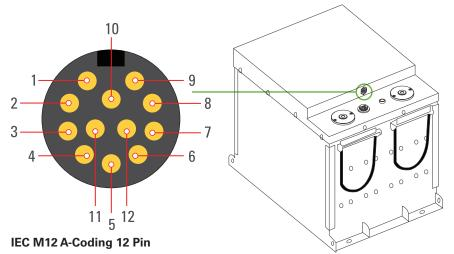


## 5.1 Pinout Assignments for BDI (MOLEX 39-28-1083)

Pin 1	LYNK Bus (AEBus) CAN High		
Pin 5	LYNK Bus (AEBus) CAN GND		
Pin 6	LYNK Bus (AEBus) CAN +12V *		
Pin 8	8 LYNK Bus (AEBus) CAN Low		

## 6.0 BATTERY PINOUT ASSIGNMENTS

6.1 Pinout Assignments for AES LiFePO<sub>4</sub> Industrial Batteries



Pin 3	LYNK Bus (AEBus) CAN GND	
Pin 4	LYNK Bus (AEBus) CAN High	
Pin 5	LYNK Bus (AEBus) CAN Low	
Pin 12	LYNK Bus (AEBus) CAN +12V *	

\* Not all models are equipped with an internal 12V power supply.

## 6.2 Pinout Assignments AES PROFESSIONAL Batteries

#### IEC M12 A-Coding 5 Pin

PIN Number	Function	
1	ON/OFF Switch	3
2	LYNK Bus CAN L	
3	LYNK Bus CAN H	
4	LYNK Bus 12V +	4
5	LYNK Bus GND	

## 7.0 BDI TYPE-B ENVIRONMENTAL SPECIFICATIONS

Operation: -40°C to 85°C (-40°F to 185°F)

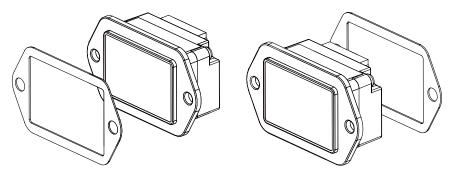
Storage: -50°C to 90°C (-58°F to 194°F)

Humidity: 95 % RH non-condensing at 38°C (100°F)

Rated IP 30, with an installed frontal rating of IP 55 when installed with the provided gasket.

## 8.0 INSTALLATION

8.1 Gasket Mounting - Front or Back



Secure BDI with M 2.5 bolts or screws.

## 8.2 Connect Harness

Connect the cable harness to either the LYNK Port or AEbus Port on the battery, then connect to TYPE-B BDI.

## NOTES