DISCOVER ENERGY SYSTEMS



Discover Lithium Battery Fuel Gauge and SOC Indicator TYPE-A Battery Discharge Indicator (CAN Bus) - 950-0006

5.00

25.00

The Type A Battery Discharge Indicator (BDI) communicates with Discover Lithium batteries over CAN Bus and displays State-of-Charge, Watts, Charge and Discharge Energy (at Start Up), Time-to-Go and Battery Firmware Version on an LCD screen. The TYPE-A BDI will provide aggregate SoC for up to 20 Discover Lithium Batteries. Standard 52 mm circular housing rated IP 30, with an installed frontal rating of IP 65.

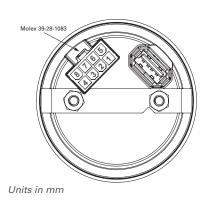
The TYPE-A BDI is also available in a kit with a 1.8M LYNK Network Cable (950-0044) for use with AES PROFESSIONAL batteries.

FEATURES

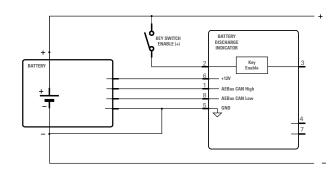
- LCD Display
- 10 bar State-of-Charge Battery Fuel Gauge
- Time-to-Go Readout
- Watt Readout
- Discharge Charge Indicator
- Battery Firmware (at start up)

MECHANICAL DRAWING


- Charge and Discharge Energy Readout (at start up)
- Illuminated Display (knock 3 times to turn on, knock 2 times to turn off)
- U-bolt and M4 Nut Fastener
- USB Host for BDI Firmware Update
- Key Switch Enable



ELECTRICAL DRAWING



40.00



PIN ASSIGNMENTS

PIN	Function
1	LYNK Bus (AEBus) CAN High
2	Key Switch Enable (+)
5	Battery / LYNK Bus (AEBus) CAN GND
6	LYNK Bus (AEBus) +12V
8	LYNK Bus (AEBus) CAN Low

#7 -13511 Crestwood Place, Richmond, BC, V6V 2E9, Canada

discoverlithium.com

+ 1.778.776.3288

info@discoverlithium.com

DISCOVER **ENERGY SYSTEMS**



COMPATIBLE BATTERIES

AES LiFePO₄

AES PROFESSIONAL

• 12-48-6650

- 12-36-6700
- 14-24-2800
- 14-36-3000
- 14-48-3000
- DLP-GC2-12V • DLP-GC2-24V
- DLP-GC2-36V
- DLP-GC2-48V

Discharge Voltage Voltage AES Lead Acid Depth of Discharge

DISCOVER LITHIUM VS. LEAD-ACID BATTERY DISCHARGE CURVE

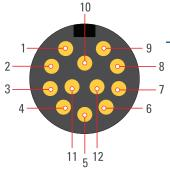
Discover Lithium batteries have a flat and stable discharge curve, which can not be monitored accurately by a voltage-based SOC indicator. For accurate fuel gauge and SoC, a Discover Battery Discharge Indicator is necessary.

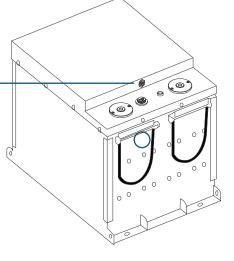
BATTERY PINOUT DIAGRAMS

PINOUT DIAGRAM FOR CONNECTION TO AES LIFePO4 BATTERIES

IEC M12 A-Coding 12 Pin

PIN	Function
3	LYNK Bus (AEBus) CAN GND
4	LYNK Bus (AEBus) CAN High
5	LYNK Bus (AEBus) CAN Low
12	LYNK Bus (AEBus) CAN +12V *



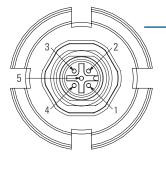


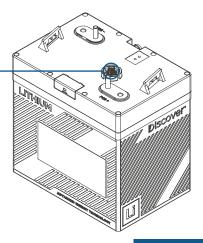
* Not all models are equipped with an internal 12V power supply. Discover 950-0019 12V Power Over LYNK Bus (AEBus) accessory is available separately.

PINOUT DIAGRAM FOR CONNECTION TO AES PROFESSIONAL BATTERIES

IEC M12 A-Coding 5 Pin

PIN	Function
1	ON/OFF Switch
2	LYNK Bus CAN L
3	LYNK Bus CAN H
4	LYNK Bus 12V +
5	LYNK Bus GND





#7 -13511 Crestwood Place, Richmond, BC, V6V 2E9, Canada

info@discoverlithium.com

+ 1.778.776.3288

discoverlithium.com